Product Focus

Lovair Maxi Slab

- This is a continuous and seamless hand washing facility which is available in 5 sizes: 600mm,1200mm,1800mm, 2400mm and 3000mm
- The body of the slab is made from Corian solid surface and therefore is available is a variety of colours and finishes.
- The slab has a large area for water and soap to run off making it a practical, attractive and water saving hand washing facility for all types of commercial washroom.

It has the following unique features:

Specially designed sensor taps

These are manufactured to correct proportions in order to minimise splashing and decrease water consumption.

The sensor taps are available in satin and chrome finish.


Concealed stainless steel drainage system

Instead of a plug hole, their is a narrow slit is visible at the rear of the slab for the water to run out of.

Modular bracket system

This aids easy installation and has optimum structural strength.










Pavilion View, Newby Road Industrial Estate, Newby Road, Stockport, Cheshire, SK7 5DA

tel: **0845 130 2907** fax: **0845 130 2908**


LOVAIR email: sales@lovair.co.uk web: www.lovair.co.uk



Room ash History Case



To see all Lovair products - please view the website: www.lovair.co.uk



Project Team

Concept Architect Pringle Brandon





Case History - Washroom

Exchange Tower

Exchange Tower, located just a few minutes from Canary Wharf has recently upgraded three floors in a phased project. The objective was to refurbish this iconic office building.

The Architect involved specified the Lovair Maxi Slab; a continuous hand washing facility.

Essentially the design of the facility worked perfectly with the modern, minimalist aesthetic they were looking to achieve.

With a combination of a high quality of finish, crisp design lines and integrated water saving sensor taps, the end result was impressive.



To see all Lovair products - please view the website: www.lovair.co.uk